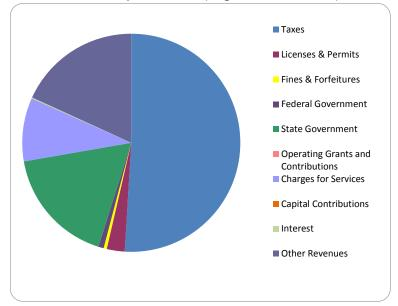
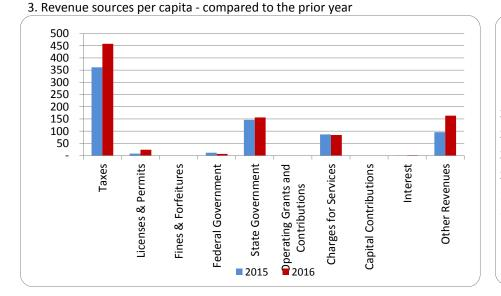
### 1. Where our money comes from (all governmental funds)



		2015	2016	% change
Taxes	\$	2,532,979	\$ 3,206,442	26.59%
Licenses & Permits		57,361	167,318	191.69%
Federal Government		81,130	49,721	-38.71%
State Government		1,025,587	1,093,449	6.62%
Operating Grants and C	Co	-	-	N/A
Charges for Services		609,267	591,501	-2.92%
Capital Contributions		-	-	N/A
Interest		1,648	10,203	518.97%
Other Revenues		671,362	 1,143,814	70.37%
Total Revenues	\$	4,979,335	\$ 6,262,448	25.77%

# 4. Historical trends of individual sources

2. Compared to the prior year

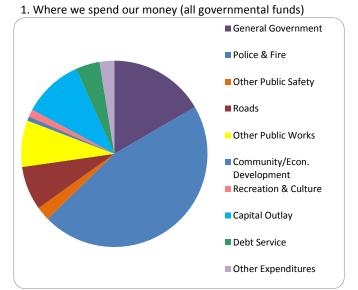




Commentary:

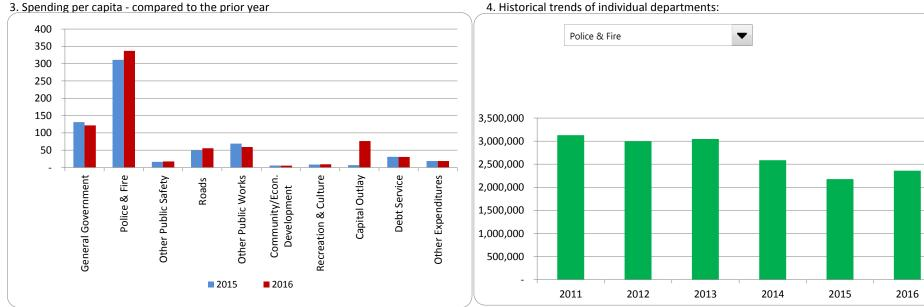
For more information on our unit's finances, contact Colleen M. Coogan, CPA, CPFO at 248-624-4847.

**EXPENDITURES** 



	2015	2016	% change
General Government	\$ 917,194	\$ 850,849	-7.23%
Police & Fire	2,178,355	2,359,004	8.29%
Other Public Safety	114,006	123,716	8.52%
Roads	347,454	390,275	12.32%
Other Public Works	481,691	413,295	-14.20%
#REF!	#REF!	#REF!	#REF!
Community/Econ. Development	39,991	38,599	-3.48%
Recreation & Culture	60,088	65,713	9.36%
Capital Outlay	47,043	535,094	1037.46%
Debt Service	216,828	212,191	-2.14%
Other Expenditures	 130,189	 130,695	0.39%
Total Expenditures	#REF!	#REF!	#REF!

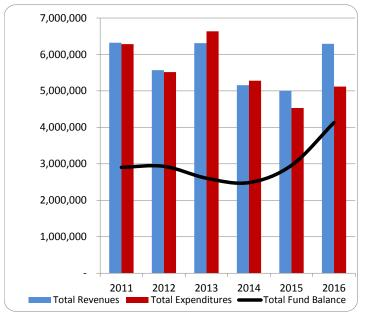
3. Spending per capita - compared to the prior year

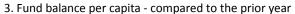


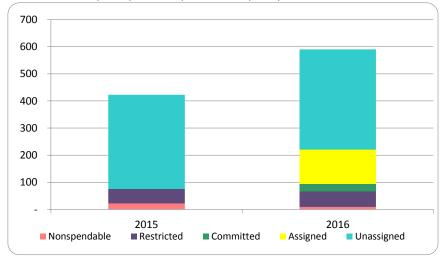
2. Compared to the prior year

Commentary:

1. How have we managed our governmental fund resources (fund balance)?



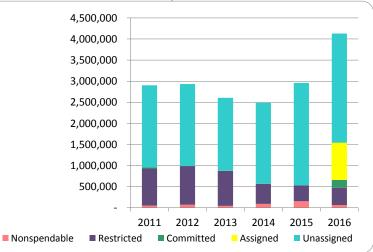




## 2. Compared to the prior year

5,005,889 4,532,838 473,051	6,292,025 5,119,431 1,172,594	25.69% 12.94% 147.88%
, ,	, ,	
473,051	1,172,594	147.88%
153,821	64,945	-57.78%
372,292	407,769	9.53%
-	185,160	N/A
-	884,642	N/A
2,432,359	2,588,550	6.42%
2,958,472	4,131,066	39.64%
	372,292	372,292 407,769 - 185,160 - 884,642 2,432,359 2,588,550

### 4. Historical trends of individual components



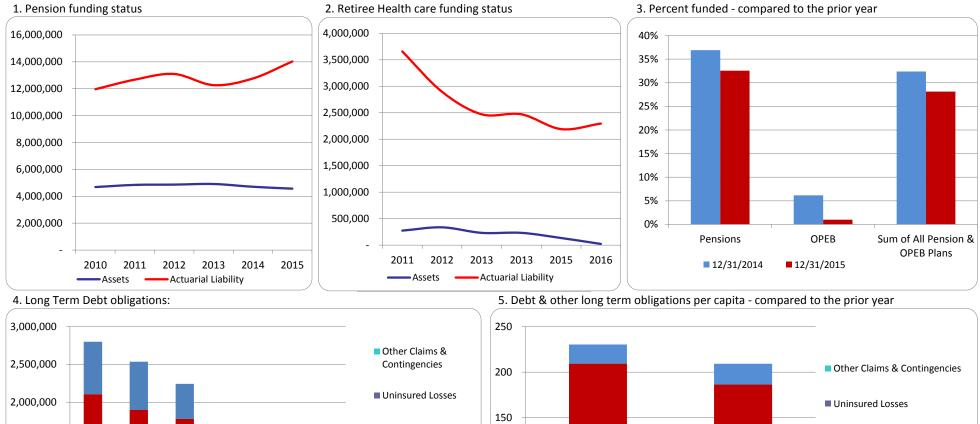
Commentary:

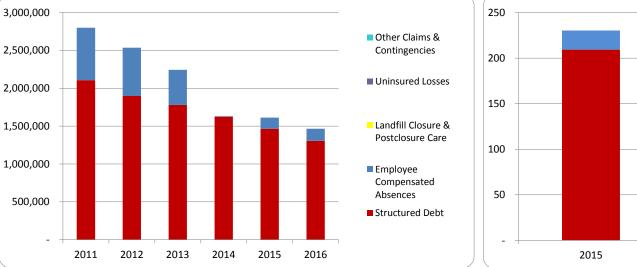
For more information on our unit's finances, contact Colleen M. Coogan, CPA, CPFO at 248-624-4847.

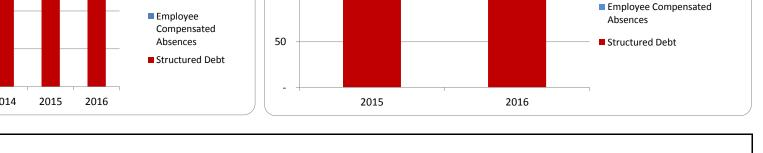
#### OTHER LONG TERM OBLIGATIONS

Landfill Closure & Postclosure

Care







Commentary:

For more information on our unit's finances, contact Colleen M. Coogan, CPA, CPFO at 248-624-4847.